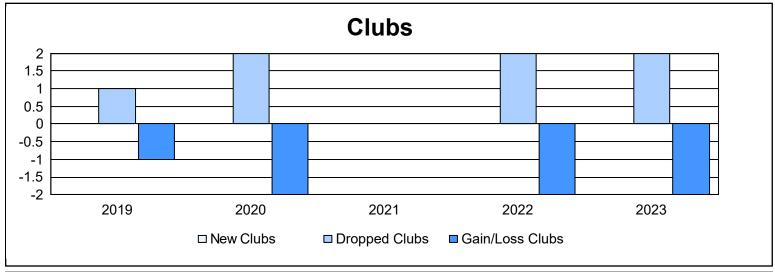
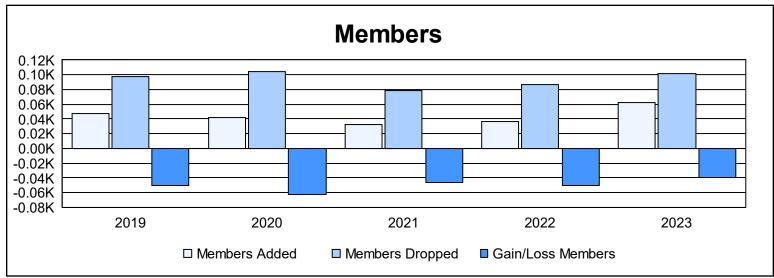
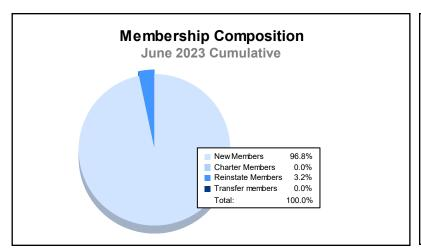
District 1 G

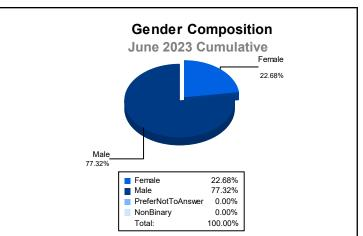
As of June 2023 Cumulative

Year	New Clubs	Dropped Clubs	Gain/ Loss Clubs	New Members	Charter Members	Reinstate Members	Transfer Members	Total Member Added	Total Members Dropped	Gain/ Loss Members
2018-2019	0	1	-1	46	0	1	0	47	97	-50
2019-2020	0	2	-2	41	0	1	0	42	104	-62
2020-2021	0	0	0	28	0	0	4	32	78	-46
2021-2022	0	2	-2	35	0	1	0	36	87	-51
2022-2023	0	2	-2	60	0	2	0	62	101	-39
Average	0	1	-1	42	0	1	1	44	93	-50









MBR0065 Page 2 of 2 10/6/2023 2:51:40PM